
February 19-21, 2021

# FRIDAY AGENDA

FEBRUARY 19 (9:00 - 19:30 EST)

9:00 – 12:00	Interventional Skills Virtual Intro Course Moderators: Paul Kalapos, MDCM, M. Sc. and Matthew Parsons, MD		
9:00 – 9:10	Epidural Injection Techniques Wade Wong, MD		
9:10 – 9:20	Facet/SI Injection and RFA Greg Lawler, MD		
9:20 – 9:30	Tricks of Biopsy Troy Hutchins, MD		
9:30 - 9:40	Vertebral Augmentation and Advanced Spi	nal Procedures	ELuigi Manfre, MD
9:40 - 10:00	Live Q&A		
10:00 - 12:00	Industry Sponsored Product Theaters		
12:00 - 12:55	Industry Partner Introductions	15	
12:55 - 13:00	Welcoming Remarks Daniel T.D. Nguyen, N	ЛД	
13:00 – 15:12	Joint Session 1: The Spine in Triple Crisis Moderator: <i>Michele Johnson, MD and Tina</i>	Poussaint, MD,	FACR
13:00 - 13:30	COVID-19 and the Pediatric Spine Susan Po	alasis, MD	
13:30 - 13:50	Spine Care Health Disparities John Jordan,	MD	
13:50 – 14:10	Spine Interventional Issues During Pandemic – Steroids, Immunocompromise, and COVID Timothy Amrhein, MD		
14:10 – 14:30	Economic Consequences of the Crisis: Char	nges in Policies	and Reimbursement Melissa Chen, MD
14:30 - 14:50	Best Practices in Spine Telehealth Jeffrey S	itone, MD, FACI	2
14:52 – 15:12	Live Q&A		
15:15 – 15:45	Industry Sponsored Product Theaters		
15:45 – 17:57	Concurrent Session: Diagnostic Session 1 Oncologic Imaging Moderators: Simon Onderi, MD and J. Levi Chazen, MD	15:45 – 17:57	Concurrent Session: Diagnostic Session 2 Controversies in Advanced Spine Imaging in Trauma Moderators: John Go, MD, FACR and Marin Alisa McDonald, MD, PhD
15:45 – 16:05	Spinal Imaging Manifestations of Hematologic Malignancies Amit Aggarwal, MD	15:45 – 16:05	MRI for Spine Trauma – Where is the Evidence? Jason Talbott, MD, PhD
16:05 – 16:25	Spine Oncology: Assessment and Reporting Wende Gibbs, MD	16:05 – 16:25	Imaging Biomarkers in Spinal Cord Injury Mahmud Mossa-Basha, MD
16:25 – 16:35 16:25 – 16:30	Diagnostic Scientific Papers Oral Abstract 1: Deep Learning Vendor Agnostic DICOM-Based Reconstruction Enables 40% Faster Spine MR Scans which Match or Exceed Quality of Standard of Care- A Prospective, Multicenter, Multireader Trial Suzie Bash, MD	16:25 – 16:35 16:25 – 16:30	Diagnostic Scientific Papers Oral Abstract 3: Correlation of Spinal Cord Structural and Diffusion Tensor Imaging Biomarkers with Clinical Scores in Acute Cervical Spinal Cord Injured Patients Arichena Manmatharayan
16:30 – 16:35	Oral Abstract 2: Abnormal pB-C2 in Concussion Patients vs Controls: A Case- Control Study <i>Rebecca Ward, MD</i>	16:30 – 16:35	Oral Abstract 4: Injury Volume Extracted from MRI Predicts Neurologic Outcome in Acute Spinal Cord Injury: A Prospective TRACK-SCI Pilot Study Nikhil Mummaneni
16:35 – 16:55	Multidisciplinary Management: Surgical Perspective John Shin, MD	16:35 – 16:55	Spinal Injuries in Athletics Vikas Agarwal, MD
16:55 – 17:15	Multidisciplinary Management: Radiation Oncology Perspective <i>Yi An, MD</i>	16:55 – 17:15	Update Whiplash and Mild Cervical Spine Trauma Johan Van Goethem, MD, PhD
17:15 – 17:35	Advanced Imaging for Post Treatment Evaluation Kambiz Nael, MD	17:15 – 17:35	Nomenclature 3.0: Update from the Working Group Gennaro D'Anna MD
17:37 – 17:57	Live Q&A	17:37 – 17:57	Live Q&A







#### February 19-21, 2021

# FRIDAY AGENDA

#### FEBRUARY 19 continued (9:00 – 19:30 EST)

15:45 – 17:57	Concurrent Session: Interventional Session 1: Interventional Oncology with SIO/SIR/ ASSR Moderator: Steve Yevich, MD, MPH and Juan Carlos Perez Lozada, MD	15:45 – 17:57	Concurrent Session: Interventional Session 2: Multi-Pain Society About Interventional Pain Procedures Moderators: Keith Kortman, MD and Vinil Shah, MD
15:45 – 16:05	Guidelines and Treatment Algorithms for Treatment of Metastatic Spine Disease Jack Jennings, MD, PhD	15:45 – 16:05	Current State and Downstream Development in Neuromodulation <i>Timothy Deer, MD</i>
16:05 – 16:25	Role of Vertebral Augmentation/Implants in Pathologic Fractures Steven Yevich, MD, MPH	16:05 – 16:25	DRG and Beyond: Emerging Applications of Neuromodulation Bohdan W. Chopko, PhD, MD
16:25 – 16:35 16:25 – 16:30	Interventional Scientific Papers Oral Abstract 5: Spinal Bone Metastases Palliative Treatment with Radiofrequency Ablation: Multicenter OsteoCool TumorAblation Study (OPuS One) outcomes in 100 Patients Francesco Massari, MD, PhD	16:25 – 16:35 16:25 – 16:30	Interventional Scientific Papers Oral Abstract 7: Coccygeoplasty A New Alternative For Treatment Of Refractary Coccygodinia In Patients With Coccyx Fracture, Hypermobility Or Luxation:our Preliminary 12 Patients Experience Aldo Eros de Vivo, MD
		16:30 – 16:35	Oral Abstract 8: Use of MRI in Assessing Gaps in Ligamentum Flavum in Planning for Cervical Epidural Steroid Injections <i>Michelle Roytman, MD</i>
16:35 - 16:55	Spine Ablation: Which Modality and Why? Radiofrequency Ablation and Cryoablation Anderanik Tomasian, MD	16:35 – 16:55	Peripheral Nerve Stimulation Brian Rich, MD
16:55 – 17:15	Spine Ablation: Which Modality and Why? Microwave Majid Khan, MD	16:55 – 17:15	Endoscopic Techniques Kent Remley, MD
17:15 – 17:35	Peripheral Nerve Pain and Therapies David Prologo, MD, FSIR, ABOM-D	17:15 – 17:35	Basivertebral Nerve Ablation Olivier Clerk- Lamalice, MD-MSc. FRCPC, FIPP
17:37 – 17:57	Live Q&A	17:37 – 17:57	Live Q&A
18:00 – 19:30	Opening Night Virtual Social Event - Bourb	on Street Happ	y Hour





### February 19-21, 2021

# SATURDAY AGENDA

FEBRUAR	( 20 (9:30 – 19:45 EST)		
9:30 – 10:00	Industry Sponsored Product Theaters		
10:00 - 12:00	Joint Session 2: Osteoporosis Treatment Gap Moderator: Daniel T. Nguyen, MD and Dean		
10:00 - 10:22	Osteoporosis from 10,000 Feet Bird's-Eye Vie	ew Andrea Sing	ger, MD
10:22 - 10:42	Osteoporosis Medical Treatment Update M	ichael Lewiecki	, MD
10:42 – 10:56	Socioeconomic Disparities in Utilization of C	)steoporotic Au	gmentation Vwaire Orhurhu, MD
10:56 - 11:08	Preoperative Bone Health Assessment in Pa Kelly Krohn, MD, FACR, CCD	tients Undergoi	ing Spine Surgery
11:08 – 11:30	Secondary Fracture Prevention Challenges During Pandemic & Advocacy Ann Lake, DNP, ONP-C, FNP-C, CCD		
11:30 – 12:00	Live Q&A		
12:00 - 13:00	Industry Sponsored Product Theaters		
13:00 – 15:15	Concurrent Session: Diagnostic Session 3 Al, Virtual Reality, and All That Data Science Jazz Moderators: Lex Mitchell, MD, Lisa Watanabe, MD and Lawrence Tanenbaum, MD	13:00 – 15:12	Concurrent Session: Diagnostic Session 4 Pediatric Spine Moderators: Judith A. Gadde, DO, MBA and Hollie Lai, MD
13:00 – 13:30	Artificial Intelligence (AI) Integration in the Spine Adam Flanders, MD	13:00 – 13:20	Advanced MR Evaluation of Pediatric Bone Marrow Disease Jonathan Samet, MD
13:30 - 14:00	Virtual Reality Jonathan Morris, MD	13:20 – 13:40	Cauda Equina Syndrome and Back Pain in Children: Approach and Causes Anant Krishnan, MD
14:00 – 14:20	3D Printing and Visualization in the Spine Edward Quigley III, MD, PhD	13:40 – 13:50 13:40 – 13:45	Diagnostic Scientific Papers Oral Abstract 9: Atlas-based Quantification of DTI measures in
14:20 – 14:40	AI for Diagnosis of Metawstatic Cancer and Benign Fracture in the Spine Lydia Su, PhD	13:45 – 13:50	Typically Developing Pediatric Spinal Core Shiva Shahrampour
14:40 – 15:00	Automated AI-Based Spine Interpretation Nedelcho Georgiev, PhD (non-CME)	13.43 - 13.30	Oral Abstract 10: High Yield CTA For Anterior Spinal Artery Localization Michele Johnson, MD
		13:50 – 14:10	Paraspinous Pathology in Childhood Laura Hayes, MD
		14:10 – 14:30	Evaluation of Pediatric Scoliosis Alexis B.R. Maddocks, MD
		14:30 – 14:50	Pediatric Spine Intervention Donald Cantrell, MD, PhD
15:00 - 15:15	Live O&A	14:52 - 15:15	Live O&A






#### February 19-21, 2021

# SATURDAY AGENDA



#### FEBRUARY 20 continued (9:30 – 19:45 EST)

13:00 – 15:15	Concurrent Session: Interventional Session 3: Vertebral Augmentation (VA)and Beyond: Challenges and New Data Moderator: Douglas Beall, MD, FSIR, FIPP, DAAPM and Paul Kalapos, MDCM, M. Sc.	13:00 – 15:12	Concurrent Session: Interventional Session 4: Lumbar Spinal Stenosis Diagnosis and Intervention Moderators: Walter Bartynski, MD and Todd Miller, MD
13:00 – 13:20	Clinical Trials in Vertebral Augmentation Reade De Leacy, MBBS, FRANZCR	13:00 – 13:20	Imaging of Lumbar Spinal Stenosis Gregory Punch, MD
13:20 - 13:40	Morbidity and Mortality Effect From Vertebral Compression Fracture Joshua A. Hirsch, MD, FACR, FSIR, FSNIS	13:20 – 13:40	Adjacent Level Disease, Biomechanics, Imaging, and Intervention Bassem Georgy, MD
13:40 – 13:50 13:40 – 13:45	Interventional Scientific Papers Oral Abstract 11: Management of a Lumbar Artery Pseudoaneurysm After Radiofrequency Ablation and Kyphoplasty <i>David Nam</i>	13:40 – 14:00	Minimal Invasive Lumbar Decompression (MILD) John Barr, MD, FACR, FSIR, FAHA, FSNIS
13:45 – 13:50	Oral Abstract 12: Balloon Microcatheters Improve Venous Penetration of Spinal Dural Arteriovenous Fistulas Treated with Onyx <i>Vera Mayercik</i>		
13:50 - 14:20	Implanted Vertebral Augmentation Stefano Marcia, MD	14:00 – 14:10 14:00 – 14:05	Interventional Scientific Paper Oral Abstract 13: Fractional Anisotropy Before and After interspinous Process Device implant: A Feasibility Study Matteo Bellini, MD
14:20 – 14:40	Sacral Augmentation Sean Tutton, MD, FSIR	14:05 – 14:10	Oral Abstract 14: Novel Use of Scepter Mini Balloon Microcatheter for Endovascular Spinal Embolizations <i>Vera Mayercik</i>
14:40 - 15:00	Vertebral Reconstruction with the "Armed Concrete" Approach: the SAIF Technique Alessandro Cianfoni, MD	14:10 – 14:30	Interspinous Spacers Wayne Olan, MD
		14:30 – 14:50	Interspinous Fusion Techniques Douglas Beall, MD, FSIR, FIPP, DAAPM
15:00 – 15:15	Live Q&A	14:52 – 15:15	Live Q&A
15:15 – 15:45	Industry Sponsored Product Theaters	·	
15:45 – 17:37	Concurrent Session: Diagnostic Session 5 Acute Non-Traumatic Spine Emergencies Moderators: Troy Hutchins, MD and Gaurang Shah, MD, FACR, FASFNR	15:45 - 17:37	Concurrent Session: Diagnostic Session 6 Chronic Spine Pathologies Moderators: Elliott Friedman, MD and Eric Schwartz, MD
15:45 – 16:05	Myelopathy - A Structured Approach to Signal Abnormality in the Cord Allison Grayev, MD	15:45 – 16:05	Syringohydromyelia and Other Cystic Lesions of the Spine Lubdha M. Shah, MD, MS
16:05 – 16:25	Infection and Inflammation Carlos Torres, MD, FRCPC	16:05 – 16:25	Degenerative Cervical Myelopathy Jeffrey Ross, MD
16:25 – 16:35 16:25 – 16:30	Diagnostic Scientific Papers Oral Abstract 15: Atypical Intervertebral Disc Enhancement in Postoperative Lumbar MR Imaging Anthony Kuner, MD	16:25 – 16:35 16:25 – 16:30	Diagnostic Scientific Papers Oral Abstract 17: Cervical Puncture: Patient Variables Affecting Safety and Feasibility <i>Ross Frederick</i>
16:30 – 16:35	Oral Abstract 16: MRI Findings of Arachnoiditis, Revisited. Is Classification Needed? <i>Maria El Homsi, MD</i>	16:30 – 16:35	Oral Abstract 18: Diagnostic Yield of Gadolinium Magnetic Resonance Myelography <i>Ajay Madhavan, MD</i>





### February 19-21, 2021

# SATURDAY AGENDA

16.35 - 16.55Ischemic and Hemorrhagic Lesions Anousheh Sayah, MD16.35 - 16.55Thoracic Disc Disease Miram E. Peckham, MD16.55 - 17.15Aneurysms, AVM, and Fistulas16.55 - 17.15Adult Congenital Spinal Pathologies Aseem Sharma, MD17.17 - 17.37Live Q&A17.17 - 17.37Live Q&A15.45 - 17.57Concurrent Session: Interventional Session S: Sacrolliac Dysfunction Moderators: Keran Murphy, MD, FRCPC, FSIR and Derrick D. Wagoner, DC15.45 - 17.57Concurrent Session: Interventional Session 6: Headache and the Spine Moderators: Peter Kranz, MD and Ichiro Ikuta, MD15.45 - 16.05Sacrolliac Joint Anatomy, Burden, Prevalence, and Workup Edward Voon, MD15.45 - 16.05Clinical Approach to Cervicagenic Headache Kerry Knievel, DO, FAHS16.05 - 16.25Sacrolliac Joint Imaging Strategies Carissa M. White, MD16.05 - 16.35Interventional Headache Samer Narouze, MD, PhD16.35 - 16.35Interventional Scientific Papers 5 Oral Abstract 19: Simulation Based Curriculum for Lumbar Puncture in a Medical Student Cohort Puneet Rana, MD, MS16.35 - 16.55Anatomy of Upper Cervical Dermatomes16.35 - 17.15Surgical Treatments: Lateral and Posterolateral Jeff Donner, MD16.55 - 17.15Spinal CSF Leak: Diagnostic Tips and Tricks Mark Mamlouk, MD17.15 - 17.35Posterior Approach to SI Fusion Posterolateral Jeff Donner, MD17.15 - 17.35Spinal CSF Leak: Diagnostic Tips and Tricks Mark Mamlouk, MD16.35 - 17.15Surgical Treatments: Lateral and Dawood Sayed, MD16.55 - 17.15Spinal CSF Leak: Diagnostic Tips and Tricks Mark Mamlouk, MD17.	FEBRUAR	<b>/ 20</b> continued <b>(9:30 – 19:45 EST)</b>		
Michele Johnson, MDAseem Sharma, MD17:17 - 17:37Live Q&A17:17 - 17:37Live Q&A15:45 - 17:57Concurrent Session: Interventional Session S: Sacrolliac Dysfunction Moderators: Kieran Murphy, MD, FRCPC, FSIR and Derrick D. Wagoner, DO15:45 - 17:57Concurrent Session: Interventional Session 6: Headache and the Spine Moderators: Peter Kranz, MD and Ichiro Ikuta, MD15:45 - 16:05Sacrolliac Joint Anatomy, Burden, Prevalence, and Workup Edward Yoon, MD15:45 - 16:05Clinical Approach to Cervicogenic Headache Kerry Knievel, DO, FAHS16:05 - 16:25Sacrolliac Joint Imaging Strategies Carissa M. White, MD16:05 - 16:35Interventional Headache Samer Narouze, MD, PhD16:25 - 16:30Interventional Scientific Papers 5 Oral Abstract 19: Simulation Based Curriculum for Lumbar Puncture in a Medical Student Cohort Puneet Rana, MD, MS16:35 - 16:55Anatomy of Upper Cervical Dermatomes Justin Costello, MD16:35 - 16:55Sl Joint RFA: An Evidence Based Review William A. Moore, MD16:35 - 16:55Anatomy of Upper Cervical Dermatomes Justin Costello, MD16:35 - 17:15Surgical Treatments: Lateral and Davied Nam16:55 - 17:15Spinal CSF Leaks: Diagnostic Tips and Tircks Mich Mallouk, MD17:15 - 17:35Posterior Approach to SI Fusion Davied Surged, MD17:15 - 17:35Post-Dural Puncture Headache Mich Mallouk, MD17:15 - 17:35Live Q&A17:37 - 17:57Live Q&A17:37 - 17:57Live Q&A17:37 - 17:35Live Q&A18:00 - 19:45YPS Session: Learning, Teaching, and Practice Building, MD and Harprit Bed,	16:35 – 16:55		16:35 – 16:55	
15:45 - 17:57 Concurrent Session: Interventional Session S: Sacroillac Dysfunction Moderators: Kieran Murphy, MD, FRCPC, FSIR and Detrick D. Wagoner, DO 15:45 - 17:57 Concurrent Session: Interventional Session 6: Headache and the Spine Moderators: Peter Kranz, MD and Ichiro Ikuta, MD   15:45 - 16:05 Sacroillac Joint Anatomy, Burden, Prevalence, and Workup Edward Yoon, MD 15:45 - 16:05 Clinical Approach to Cervicogenic Headache Kerry Knievel, DO, FAHS   16:05 - 16:25 Sacroillac Joint Imaging Strategies Carlssa M. White, MD 16:05 - 16:35 Interventional Headache Samer Narouze, MD, PhD   16:25 - 16:30 Interventional Scientific Papers 5 Oral Abstract 19: Simulation Based Curriculum for Lumbar Puncture in a Medical Student Cohort Puneet Rana, MD, MS 16:35 - 16:55 Anatomy of Upper Cervical Dermatomes Justin Costello, MD   16:35 - 16:55 SI Joint RFA: An Evidence Based Review William A. Moore, MD 16:55 - 17:15 Spinal CSF Leaks: Diagnostic Tips and Tricks Mark Mamlouk, MD   16:35 - 17:15 Surgical Treatments: Lateral and Posterolateral Jeff Donner, MD 16:55 - 17:15 Spinal CSF Leaks: Diagnostic Tips and Tricks Mark Mamlouk, MD   17:15 - 17:35 Posterior Approach to SI Fusion Dawood Sayed, MD 17:37 - 17:57 Live Q&A   18:00 - 19:45 YPS Session: Learning, Teaching, and Practice Building Moderator: Joseph Sullivan, MD and Harprit Bedi, MD ND, MBA, FACR   18:00 - 18:20 Education vs. Scholarly P	16:55 – 17:15		16:55 – 17:15	
Sestion Bis Sacrolliac Dysfunction Moderators: Kleran Murphy, MD, FRCPC, FSIR and Derrick D. Wagoner, DOSession 6: Headache and the Spine Moderators: Peter Kranz, MD and Ichiro Ikuta, MD15:45 – 16:05Sacrolliac Joint Anatomy, Burden, Prevalence, and Workup Edward Yoon, MD15:45 – 16:05Clinical Approach to Cervicogenic Headache Kerry Knievel, DO, FAHS16:05 – 16:25Sacrolliac Joint Imaging Strategies Carissa M. White, MD16:05 – 16:35Interventional Headache Samer Narouze, MD, PhD16:25 – 16:35Interventional Scientific Papers 5 Oral Abstract 19: Simulation Based Curriculum for Lumbar Puncture in a Medical Student Cohort Puneet Rana, MD, MS16:35 – 16:35Anatomy of Upper Cervical Dermatomes16:30 – 16:35S1 Joint RFA: An Evidence Based Review William A. Moore, MD16:35 – 16:55Anatomy of Upper Cervical Dermatomes16:55 – 17:15Surgical Treatments: Lateral and Posterolateral Jeff Donner, MD16:55 – 17:15Spinal CSF Leaks: Diagnostic Tips and Tricks Mark Mamlouk, MD17:37 – 17:57Live Q&A17:37 – 17:57Live Q&A18:00 – 18:20Fosterior Approach to SI Fusion Dawood Sayed, MD17:37 – 17:57Live Q&A18:00 – 18:20Education vs. Scholarly Pathway for Promotion Orlando Ortiz, MD, MBA, FACR18:20 – 18:40Teaching Tips Judith A. Gadde, DO, MBA18:40 – 19:00Best Practices of Distance Learning Techniques in the Pandemic Age Jennifer McCarty, MD	17:17 – 17:37	Live Q&A	17:17 – 17:37	Live Q&A
Prevalence, and WorkupCervicogenic Headache Kerry Knievel, DO, FAHS16:05 - 16:25Sacroiliac Joint Imaging Strategies Carissa M. White, MD16:05 - 16:35Interventional Headache Samer Narouze, MD, PhD16:25 - 16:35Interventional Scientific Papers 5 Oral Abstract 19: Simulation Based Curiculum for Lumbar Puncture in a Medical Student Cohort Puneet Rana, MD, MSSamer Narouze, MD, PhD16:30 - 16:35Oral Abstract 20: Strategies to Avoid Vascular Injury in Percutaneous Spinal Interventions David NamI6:35 - 16:55Anatomy of Upper Cervical Dermatomes Justin Costello, MD16:35 - 16:55Sl Joint RFA: An Evidence Based Review William A. Moore, MD16:35 - 16:55Anatomy of Upper Cervical Dermatomes Justin Costello, MD16:55 - 17:15Surgical Treatments: Lateral and Posterolateral Jeff Donner, MD16:55 - 17:15Spinal CSF Leaks: Diagnostic Tips and Tricks 	15:45 – 17:57	5: Sacroiliac Dysfunction Moderators: <i>Kieran Murphy, MD, FRCPC,</i>	15:45 – 17:57	Session 6: Headache and the Spine Moderators: Peter Kranz, MD and
Carissa M. White, MDSamer Narouze, MD, PhD16:25 - 16:35Interventional Scientific Papers 5 Oral Abstract 19: Simulation Based Curriculum for Lumbar Puncture in a Medical Student Cohort Puneet Rana, MD, MS	15:45 – 16:05	Prevalence, and Workup	15:45 – 16:05	Cervicogenic Headache
16:25 - 16:30Oral Abstract 19: Simulation Based Curriculum for Lumbar Puncture in a Medical Student Cohort Puneet Rana, MD, MS16:30 - 16:35Oral Abstract 20: Strategies to Avoid Vascular Injury in Percutaneous Spinal Interventions David Nam16:35 - 16:55SI Joint RFA: An Evidence Based Review William A. Moore, MD16:35 - 16:55Anatomy of Upper Cervical Dermatomes Justin Costello, MD16:55 - 17:15Surgical Treatments: Lateral and Posterolateral Jeff Donner, MD16:55 - 17:15Spinal CSF Leaks: Diagnostic Tips and Tricks Mark Mamlouk, MD17:15 - 17:35Posterior Approach to SI Fusion Dawood Sayed, MD17:15 - 17:35Post-Dural Puncture Headache Michael Malinzak, MD, PhD17:37 - 17:57Live Q&A17:37 - 17:57Live Q&A18:00 - 19:45YPS Session: Learning, Teaching, and Practice Building Moderator: Joseph Sullivan, MD and Harprit Bedi, MDOrlando Ortiz, MD, MBA, FACR18:20 - 18:40Teaching Tips Judith A. Gadde, DO, MBA18:40 - 19:00Best Practices of Distance Learning Techniques in the Pandemic Age Jennifer McCarty, MD	16:05 – 16:25		16:05 – 16:35	
Vascular Injury in Percutaneous Spinal Interventions David Nam16:35 - 16:55Anatomy of Upper Cervical Dermatomes Justin Costello, MD16:35 - 16:55SI Joint RFA: An Evidence Based Review William A. Moore, MD16:35 - 16:55Anatomy of Upper Cervical Dermatomes Justin Costello, MD16:55 - 17:15Surgical Treatments: Lateral and Posterolateral Jeff Donner, MD16:55 - 17:15Spinal CSF Leaks: Diagnostic Tips and Tricks Mark Mamlouk, MD17:15 - 17:35Posterior Approach to SI Fusion Dawood Sayed, MD17:15 - 17:35Post-Dural Puncture Headache Michael Malinzak, MD, PhD17:37 - 17:57Live Q&A17:37 - 17:57Live Q&A18:00 - 19:45YPS Session: Learning, Teaching, and Practice Building Moderator: Joseph Sullivan, MD and Harprit Bedi, MDVII and Ortiz, MD, MBA, FACR18:20 - 18:40Teaching Tips Judith A. Cadde, DO, MBA18:40 - 19:00Best Practices of Distance Learning Techniques in the Pandemic Age Jennifer McCarty, MD		Oral Abstract 19: Simulation Based Curriculum for Lumbar Puncture in a Medical		
William A. Moore, MDJustin Costello, MD16:55 - 17:15Surgical Treatments: Lateral and Posterolateral Jeff Donner, MD16:55 - 17:15Spinal CSF Leaks: Diagnostic Tips and Tricks Mark Mamlouk, MD17:15 - 17:35Posterior Approach to SI Fusion Dawood Sayed, MD17:15 - 17:35Post-Dural Puncture Headache 	16:30 – 16:35	Vascular Injury in Percutaneous Spinal		
Posterolateral Jeff Donner, MDMark Mamlouk, MD17:15 – 17:35Posterior Approach to SI Fusion Dawood Sayed, MD17:15 – 17:35Post-Dural Puncture Headache Michael Malinzak, MD, PhD17:37 – 17:57Live Q&A17:37 – 17:57Live Q&A18:00 – 19:45YPS Session: Learning, Teaching, and Practice Building Moderator: Joseph Sullivan, MD and Harprit Bedi, MDVelave18:00 – 18:20Education vs. Scholarly Pathway for Promotion Orlando Ortiz, MD, MBA, FACR18:20 – 18:40Teaching Tips Judith A. Gadde, DO, MBA18:40 – 19:00Best Practices of Distance Learning Techniques in the Pandemic Age Jennifer McCarty, MD	16:35 – 16:55		16:35 – 16:55	
Dawood Sayed, MDMichael Malinzak, MD, PhD17:37 - 17:57Live Q&A18:00 - 19:45YPS Session: Learning, Teaching, and Practice Building Moderator: Joseph Sullivan, MD and Harprit Bedi, MD18:00 - 18:20Education vs. Scholarly Pathway for Promotion Orlando Ortiz, MD, MBA, FACR18:20 - 18:40Teaching Tips Judith A. Gadde, DO, MBA18:40 - 19:00Best Practices of Distance Learning Technig technig in the Pandemic Age Jennifer McCarty, MD	16:55 – 17:15		16:55 – 17:15	
18:00 - 19:45YPS Session: Learning, Teaching, and Practice Building Moderator: Joseph Sullivan, MD and Harprit Bedi, MD18:00 - 18:20Education vs. Scholarly Pathway for Promotion Orlando Ortiz, MD, MBA, FACR18:20 - 18:40Teaching Tips Judith A. Gadde, DO, MBA18:40 - 19:00Best Practices of Distance Learning Techniques in the Pandemic Age Jennifer McCarty, MD	17:15 – 17:35		17:15 – 17:35	
Moderator: Joseph Sullivan, MD and Harprit Bedi, MD18:00 – 18:20Education vs. Scholarly Pathway for Promotion Orlando Ortiz, MD, MBA, FACR18:20 – 18:40Teaching Tips Judith A. Gadde, DO, MBA18:40 – 19:00Best Practices of Distance Learning Techniques in the Pandemic Age Jennifer McCarty, MD	17:37 – 17:57	Live Q&A	17:37 – 17:57	Live Q&A
18:20 – 18:40Teaching Tips Judith A. Gadde, DO, MBA18:40 – 19:00Best Practices of Distance Learning Techniques in the Pandemic Age Jennifer McCarty, MD	18:00 – 19:45			
18:40 – 19:00 Best Practices of Distance Learning Techniques in the Pandemic Age Jennifer McCarty, MD	18:00 – 18:20	Education vs. Scholarly Pathway for Promotion Orlando Ortiz, MD, MBA, FACR		
Jennifer McCarty, MD	18:20 – 18:40	Teaching Tips Judith A. Gadde, DO, MBA		
19:00 – 19:20 How to Build a Spine Practice Amish Doshi, MD	18:40 - 19:00			
	19:00 – 19:20	How to Build a Spine Practice Amish Doshi, MD		
19:22 – 19:45 Live Q&A	19:22 – 19:45	Live Q&A		



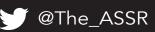


February 19-21, 2021

# SUNDAY AGENDA

#### FEBRUARY 21 (10:00 - 14:30 EST)

9:30	International Welcome Meeting Daniel T.D. Nguyen, MD
10:00 – 11:37	Joint Session 3: Spine Care Around the World Moderator: Amit Mahajan, MBBS, MD and Jennifer Becker, MD
10:00 - 10:15	Korea: Intradiscal Therapies Using Radiofrequency Techniques Yong-Chul Kim, MD
10:15 – 10:30	Congenital Spine Malformation: Concepts and Controversies From International Consensus Mai-Lan Ho, MD and Kshitij Mankad, MD
10:30 - 10:45	India: Spinal Tuberculosis Deepak Patkar, MD
10:45 - 11:00	Australia: Non-Traumatic Acute Spinal Emergencies Dinesh Varma, M.B.B.S, FRANZCR
11:00 – 11:15	Colombia: Degenerative Disc Injectable Gel Clinical Trial Alfonso Spath, MD
11:17 – 11:37	Live Q&A
11:40 – 11:55	Industry Sponsored Product Theaters
11:55 – 12:25	Gold Medal Winner Presentation
12:25 – 14:30	Joint Session 4: Best of the Best in the Worst of Times Moderator: Jay Acharya, MD and Mariza Clement, MD
12:25 - 12:45	Best of Diagnostic Articles 2020 Jay Acharya, MD
12:45 - 13:05	Best of Interventional Articles 2020 Cynthia T Chin, MD
13:05 – 13:25	My Best Diagnostic Cases Richard Wiggins III, MD, CIIP, FSIM, FAHSE
13:25 - 13:45	My Best Interventional Cases Allan Brook, MD, FACR, FSIR
13:47 – 14:07	Live Q&A
14:07 – 14:20	Present the Theme of the 2022 Austin Meeting / Closing Remarks Lubdha M. Shah, MD, MS and Daniel T.D. Nguyen, MD
14:20	Annual Business Meeting







### February 19-21, 2021



# INDUSTRY SPONSORED PRODUCT THEATERS

FRIDAY, FI	EBRUARY 19 (10:00 – 15:45 EST)
10:00 - 10:30	<b>Spinal Simplicity</b> Minuteman: MIS Fusion <i>Douglas P. Beall, MD</i>
10:30 – 11:00	Merit ARCADIA <sup>™</sup> : Steerable Technology, Bipedicular Outcomes via Unipedicular Approach in Balloon-Assisted Vertebral Augmentation <i>Dawood Sayed, MD, Douglas Beall, MD</i> Moderated by Jack Jennings, MD, PhD
11:00 – 11:15	<b>Elliquence</b> Minimally Invasive Discetomy with Disc-FX <i>Douglas P. Beall, MD</i>
11:15 – 11:30	<b>Elliquence</b> Endoscopic Rhizotomy/Neurotomy with Elliquence Jason Capra, MD
11:30 – 11:45	<b>Genesys Spine</b> Genesys Spine Posterior Allograft System-A Solution for SI Joint Pain <i>William W. Sowers, B.S., M.S., Vice President, Engineering, Genesys Spine</i>
11:45 – 12:00	<b>Vivex</b> VIA Disc: The First and Only Disc Tissue Allograft for Intervertebral Disc Degeneration <i>Douglas P. Beall, MD</i>
15:15 – 15:45	<b>Philips Healthcare</b> Pushing the Boundaries with Innovation Donald Baker R.T. (R) (CT) (MR), Business Marketing Manager, MR Philips Healthcare
SATURDA	7, FEBRUARY 20 (9:30 – 15:45 EST)
9:30 – 9:45	Relievant "Long-term Outcomes Following Intraosseous Basivertebral Nerve Ablation for the Treatment of Chronic Low Back Pain: 5-Year Treatment Arm Results from a Prospective Randomized Double-Blind Sham-Controlled Multi-Center Study" Jeffrey Fischgrund, MD, Chairman, Orthopaedic Department, William Beaumont Hospital, Royal Oak, MI
9:45 - 10:00	Stratus Medical Stratus Medical: Building your Genicular RFA Practice Jonathan Goree, MD, UAMS
12:00 – 13:00	<b>Medtronic</b> Choosing the Right Tool for the Job: Decision Making in VCF and Metastatic Bone Tumor Treatments Jawad Hussain, MD, IR, Richmond, VA
15:15 – 15:30	<b>Smart Soft</b> Columbo-The First Multi-Pathology AI Software for Spine MRI <i>Nikolay Todorov, Smart Soft</i>
15:30 – 15:45	<b>Vertos Medical</b> The <i>Mild</i> Procedure-Remove the Problem, Leave Nothing Behind Eugene Paik, MD, The Christ Hospital Health Network
SUNDAY, F	-EBRUARY 21 (11:40 – 11:55 EST)
11:40 – 11:55	<b>ReGelTec</b> Hydrafil (Hydrogel) for Degenerative Disc Disease: Background, Results and Treatment Possibilities

Douglas P. Beall, MD

Industry Sponsored Theaters are not part of the CME accredited program.



